Yukon Bureau of Statistics



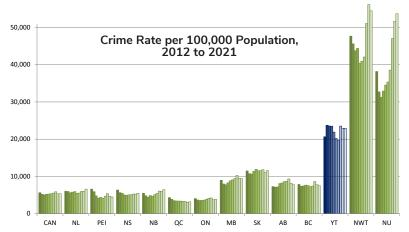
Police-reported Crime Statistics in Yukon

Highlights:

- In 2021, police reported a total of 10,880 criminal incidents in Yukon: 2,175 violent Criminal Code violations; 4,424 property crimes; 3,261 'other' Criminal Code violations; 706 Criminal Code traffic violations; and 314 Federal Statute violations.
- Yukon's 2021 police-reported crime rate was 0.1% higher than the revised 2020 rate and 2.5% lower than the 2019 rate.

This report is based on data released by Statistics Canada from the Incident-based Uniform Crime Reporting Survey (UCR2). In January 2018, the Uniform Crime Reporting Survey (UCR) definitions of "founded" and "unfounded" criminal incidents were updated to reflect a more victim-centred approach for recording crimes that consider the complexities of certain offences such as sexual assault, family violence and intimate partner violence. Under the new reporting standards, specific offences may be more likely reported by police as founded rather than unfounded (or unsubstantiated), which would exclude them from police-reported crime rates and crime severity indices. Data for 2019 represent the first complete year of UCR data collected under the new reporting standards.

Crime Rate, Canada, Provinces and Territories, 2021



- Yukon's 2021 crime rate was the third-highest in the country at 22,938 incidents per 100,000 population (at the time of crime data release, Statistics Canada's estimate of Yukon's July 1, 2021 population was 42,986)
 - Source: Statistics Canada data table: 17-10-0005-01
- In 2021, the crime rate increased 0.1% compared to the revised 2020 rate (22,905 incidents per 100,000). The 2021 crime rate was 11.1% higher than the 2012 rate (20,641 incidents per 100,000).

Criminal Code traffic violations, as well as federal statute violations are not included in the calculation of the crime rate.

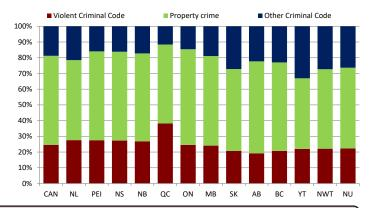
Criminal Code Violations (excluding traffic), Canada, Provinces and Territories, 2021

In 2021, there were 9,860 actual incidents of Criminal Code violations (excluding traffic) in Yukon. Of this total:

- 22.1% were violent Criminal Code violations (2,175 incidents) compared to 24.6% nationally;
- 44.9% were property crimes (4,424) compared to 56.6% nationally; and
- 33.1% were 'other' Criminal Code violations* (3,261) compared to 18.8% nationally.

* While 'other' Criminal Code violations typically include counterfeiting, weapons violations, child pornography, prostitution, disturb the peace and administration of justice, etc., these 'other' violations for Yukon (3,261 incidents) mainly included disturb the peace (2,205 incidents) and administration of justice (784 incidents).

Violation Type as a Percentage of Number of Total Criminal Code Violations (excluding traffic), 2021



Crime counts are based on the most serious violation in an incident; however, violent criminal incidents are generally counted separately for each victim.

Other Sources of Crime Information:

Statistics Canada's Juristat - provides in-depth analysis and detailed statistics on a variety of justice-related topics and issues: www150.statcan.gc.ca/catalogue/85-002-X

Violent Criminal Code Violations, Number of Actual Incidents, Yukon, 2012 to 2021

Crimes against the person involve the use or threatened use of violence against a person, including homicide, attempted murder, assault, sexual assault and robbery. Robbery is considered a crime against the person because unlike other theft offences it involves the use or threat

	2012	2013	2014	2015	2016	2017	2018	2019	2020 ^r	2021
TOTAL VIOLENT CRIMINAL CODE VIOLATIONS	1,458	1,525	1,663	1,539	1,547	1,470	1,587	2,089	2,155	2,175
Homicide	0	0	3	1	4	8	3	1	0	4
Total other violations causing death	0	0	2	0	0	0	0	0	0	0
Attempted murder	0	1	0	4	2	2	2	1	3	1
Sexual offence which occurred prior to January 4, 1983							2	1	3	3
Sexual assault, level 3, aggravated	0	0	0	0	1	0	2	1	3	0
Sexual assault, level 2, weapon or bodily harm	4	2	4	1	0	1	2	2	1	2
Sexual assault, level 1	73	74	75	77	81	65	80	124	117	116
Total sexual violations against children ¹	9	12	19	26	21	16	28	28	30	35
Assault, level 3, aggravated	16	15	23	22	15	15	12	12	29	26
Assault, level 2, weapon or bodily harm	181	165	181	158	176	138	209	216	191	225
Assault, level 1	738	815	842	791	790	751	804	1,035	1,033	974
Total assaults against a peace officer ²	29	26	36	35	32	34	23	20	40	33
Total other assaults	3	1	5	0	2	1	4	1	1	5
Total firearms, use of, discharge, pointing	8	5	11	7	11	7	7	8	21	9
Total robbery	11	9	26	22	24	12	16	22	23	18
Total forcible confinement or kidnapping	8	3	6	9	9	10	10	6	9	12
Total abduction	0	0	0	0	0	0	0	0	2	0
Extortion	1	0	3	1	2	4	0	4	8	8
Criminal harassment	16	45	53	51	44	50	47	65	73	103
Uttering threats	249	241	259	263	254	273	258	399	379	416
Indecent/Harassing communications ³	103	107	101	61	66	64	72	122	153	160
Total offences in relation to sexual services ⁴			0	2	2	1	1	5	7	7
Total other violent violations	9	4	14	8	11	18	5	16	29	18

- In 2021, Yukon's rate for violent Criminal Code violations (5,060) per 100,000 population was the third-highest in Canada following the Northwest Territories at 12,060 and Nunavut at 11,958. The national rate was 1,323 per 100,000.
- In 2021, there were 2,175 incidents of violent Criminal Code violations, an increase of 20, or 0.9%, compared to the revised 2020 figure (2,155 incidents); and an increase of 717, or 49.2%, compared to 2012 (1,458 incidents).
- There were four incidents of homicide (first-degree murder) in 2021, and one incident of attempted murder.
- There were 1,263 incidents of assault: the sum of assault levels 1-3 (1,225), assaults against a peace officer (33) and other assaults (5) accounted for 58.1% of all violent Criminal Code violations.
- Collectively, uttering threats (416), indecent/harassing communications (160) and criminal harassment (103) accounted for 31.2% of all violent Criminal Code violations.
- Sexual assault levels 1-3 (118) and sexual violations against children (35) accounted for 7.0% of all violent Criminal Code violations. There were seven incidents of offences in relation to sexual services in 2021 and 3 incidents of sexual offence which occurred prior to January 4, 1983.
- In 2021, there were 18 incidents of robbery; 9 incidents of firearm use, discharge, or pointing of firearms.
- Other violent violations (18) in 2021 included: non-consensual distribution of intimate images (9); arson, disregard for human life (3); intimidation of a non-justice system participant (3); intimidation of a justice system participant or a journalist (1); sexual exploitation of a person with a disability (1); and trafficking in persons (1).

Number of Violent Criminal Code Incidents as a Percentage of All Violations, Canada, Provinces and Territories, 2012 to 2021

- Over the ten-year period from 2012 to 2021, Yukon's violent Criminal Code violations as a percentage of all violations ranged from 15.8% (2015) to 20.0% (2021).
- In 2021, Yukon's proportion of violent Criminal Code violations (20.0%) was the fourth-lowest in Canada and increased 2.4 percentage points compared to the 10-year (from 2011 to 2020) average (17.6%).



Comparing 2021 to 2020, Yukon's proportion of violent Criminal Code violations increased by 0.2 percentage points; the change in the proportion ranged from -1.3 percentage points in Nunavut to 1.8 percentage points in Manitoba.

^{..} data not available.

Includes: sexual interference, invitation to sexual touching, sexual exploitation, making sexually explicit material available to children for the purpose of facilitating sexual offences against children/youth, luring a child via a computer, parent or guardian procuring sexual activity, householder permitting prohibited sexual activity, agreement or arrangement and bestiality in presence of, or incites, a child.

Peace Officer examples are: mayor, warden, police officer, bailiff constable, etc.

Includes non-consensual distribution of intimate images committed by any means of telecommunication.

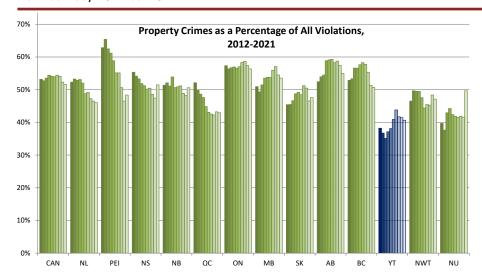
New violations classified as "Offences in Relation to Sexual Services" under "violations against the person" include: the purchasing of sexual services or communicating for that purpose, receiving a material benefit deriving from the purchase of sexual services, procuring of persons for the purpose of prostitution, and advertising sexual services offered for sale.

Property Crimes, Number of Actual Incidents, Yukon, 2012 to 2021

	2012	2013	2014	2015	2016	2017	2018	2019	2020 ^r	2021
TOTAL PROPERTY CRIMES	3,131	3,485	3,416	3,609	3,459	3,598	3,850	4,562	4,510	4,424
Total breaking and entering	205	218	212	298	267	191	205	262	201	212
Breaking and entering	203	214	210	295	265	188	203	253	197	211
Breaking and entering to steal a firearm	2	2	0	1	0	1	1	2	1	0
Break and enter to steal a firearm from a motor vehicle	0	2	2	2	2	2	1	7	3	1
Total possession of stolen property	46	41	26	31	21	28	30	38	39	27
Total trafficking in stolen property	1	0	2	0	1	1	2	1	1	3
Total theft of motor vehicle	146	190	111	144	173	134	130	141	142	123
Total theft over \$5,000 (non-motor vehicle)	25	25	26	33	25	30	32	41	30	26
Theft over \$5.000	20	21	22	28	20	26	23	36	25	20
Theft over \$5,000 from a motor vehicle	2	1	2	4	3	4	5	3	4	3
Shoplifting over \$5,000	3	3	2	1	2	0	4	2	1	3
Total theft under \$5,000 (non-motor vehicle)	904	979	939	973	891	926	974	1,141	783	914
Theft \$5,000 or under	533	615	583	615	408	500	555	699	456	557
Theft \$5,000 or under from a motor vehicle	246	209	194	190	262	219	200	196	174	100
Shoplifting \$5,000 or under	125	155	162	168	221	207	219	246	153	257
Fraud	92	97	95	135	181	178	179	252	305	263
Identity theft	2	1	2	0	1	1	1	7	2	3
Identity fraud	3	4	4	4	8	5	6	5	21	7
Total mischief	1,690	1,917	1,987	1,976	1,873	2,090	2,274	2,652	2,970	2,827
Mischief	1,690	1,917	1,987	1,975	1,872	2,090	2,274	2,652	2,969	2,827
Mischief in relation to cultural property	0	0	0	1	0	0	0	0	1	0
Hate-motivated mischief relating to property used by										
identifiable group	0	0	0	0	1	0	0	0	0	0
Arson	17	13	12	15	18	13	17	22	16	18
Altering, removing or destroying Vehicle Identification										
Number (VIN)		0	0	0	0	1	0	0	0	

- In 2021, Yukon's property crime rate (10,292) per 100,000 population was the third-highest in Canada. Nunavut's rate was the highest at 27,597, the second-highest rate was Northwest Territories' at 27,545. The national rate was 3,044.
- A total of 4,424 incidents of property crime were reported, a decrease of 86 incidents, or 1.9%, from the revised 2020 figure (4,510 incidents), and an increase of 1,293 incidents, or 41.3%, from 2012 (3,131 incidents).
- In 2021, mischief (2,827 incidents) accounted for close to two-thirds (63.9%) of all property crimes in Yukon. Compared to 2020, mischief decreased by 143 incidents, or 4.8%; and compared to 2012, increased by 1,137 incidents, or 67.3%.
- Collectively, all types of theft (1,063 incidents) accounted for 24.0% of all property crime in 2021. The majority of incidents were theft under \$5,000 (non-motor vehicle) (914 incidents; an increase of 131 incidents, or 16.7%, compared to 2020). Theft under \$5,000 (non-motor vehicle) was comprised of: 557 incidents of theft; 257 incidents of shoplifting; and 100 incidents of theft from a motor vehicle. Compared to 2020, theft of motor vehicle decreased by 19, or 13.4%.
- Breaking and entering (212 incidents) accounted for 4.8% of all property crime in 2021 and increased by 11 incidents, or 5.5%, compared to 2020; and increased by 7 incidents, or 3.4% compared to 2012.
- Fraud, with 263 incidents in 2021, accounted for 5.9% of all property crime. Incidents of fraud decreased by 42, or 13.8%, compared to 2020, and increased by 171, or 185.9%, compared to 2012.

Number of Property Crime Incidents as a Percentage of All Violations, Canada, Provinces and Territories, 2012 to 2021



- Over the ten-year period from 2012 to 2021, Yukon's property crimes as a percentage of all types of violations ranged from 35.1% (2014) to 43.8% (2018).
- The property crime proportion for 2021 (40.7%) is 1.3 percentage points higher than the 10-year average of 2011 to 2020 (39.3%).
- Comparing 2021 to 2020, property crimes as a percentage of all types of violations decreased in 8 jurisdictions, including Yukon, ranging from -0.3 percentage points in Quebec to -2.4 percentage points in Alberta.

Other Criminal Code Violations, Number of Actual Incidents, Yukon, 2012 to 2021

	2012	2013	2014	2015	2016	2017	2018	2019	2020 ^r	2021
TOTAL OTHER CRIMINAL CODE VIOLATIONS	2,890	3,660	3,661	3,710	3,439	2,931	2,533	3,075	2,995	3,261
Counterfeiting	0	0,000	0,001	1	0,100	0	3	4	1	0,201
Total weapons violations	36	30	44	24	31	22	13	42	62	61
Offensive weapons, explosives	1	0	1	0	0	0	0	0	0	0
Weapons trafficking	0	3	0	2	0	0	0	1	2	4
Weapons possession contrary to order	3	0	1	3	2	2	1	2	3	2
Possession of weapons	23	21	34	16	21	14	7	35	47	46
Unauthorized importing or exporting of weapons	0	0	0	0	1	0	0	0	0	0
Firearms documentation or administration	0	0	2	0	0	0	0	0	0	1
Unsafe storage of firearms	9	6	6	3	7	6	5	4	10	8
Possession of, or accessing child pornography ¹	1	5	4	3	3	1	1	9	7	15
Making, or distribution of child pornography ¹	0	0	0	0	4	4	5	8	8	11
Total prostitution ²	0	2	2	0	0	0	0	0	0	0
Disturb the peace	1,898	2,539	2,639	2,644	2,342	1,941	1,641	1,919	1,927	2,205
Total administration of justice violations	833	959	837	934	956	854	744	924	819	784
Fail to comply with order	472	556	521	604	642	559	504	663	535	543
Escape or helps to escape from lawful custody	1	3	3	6	2	0	0	0	0	0
Prisoner unlawfully at large	10	13	16	7	12	11	8	10	27	20
Fail to appear	17	33	41	23	14	24	32	28	115	86
Breach of probation	305	320	230	244	244	213	141	148	92	78
Other violations against the administration of law and										
justice (Part IV Criminal Code)	28	34	26	50	42	47	59	75	50	57
Total other violations	122	125	135	104	103	109	126	169	171	185
Gaming House	0	0	0	0	0	0	0	0	0	2
Other violations related to gaming and betting	0	0	0	0	0	0	0	0	1	1
Indecent acts	9	9	8	9	8	6	8	20	16	8
Corrupting morals	0	1	0	0	0	0	0	0	0	0
Obstruct public or peace officer	22	25	36	23	21	14	23	20	19	25
Trespass at night	1	8	3	6	4	4	7	8	8	8
Utter threats to property or animal	24	27	29	20	24	19	22	40	49	43
Public incitement of hatred	0	0	1	0	1	0	0	0	0	1
Offences against public order (Part II Criminal Code)	5	3	2	1	0	1	0	0	1	1
Facilitate terrorist activity	0	0	1	0	0	0	0	0	0	0
Hoax terrorism	0	0	0	0	0	0	0	1	0	0
Firearms and other offensive weapons						_	_	_		4.0
(Part III Criminal Code)	22	11	14	15	19	9	8	9	34	19
Sexual offences, public morals and disorderly conduct		•	•		•	_	_		•	
(Part V Criminal Code)	1	0	0	1	0	5	5	1	2	1
Offences against the person and reputation	0					0	_	•	4.4	40
(Part VIII Criminal Code)	2	1	4	1	1	2	5	2 2	14	13
Offences against rights of property (Part IX Criminal Code)	0	0	0	0	0	1	0	2	0	0
Willful and forbidden acts in respect of certain property	0	0	^	_		_	10	4.4	7	40
(Part XI Criminal Code)	8	6	9	5	4	5	10	14	7	12
Proceeds of crime (Part XII.2 Criminal Code) Attempts, conspiracies, accessories (Part XIII Criminal Code)	0	0	1 0	1 0	0 1	0 1	1 0	0	0	2 1
All other Criminal Code (includes Part XII.1 Criminal Code)	28	34	27	22	20	42	37	52	20	48

¹Data likely reflects the number of active or closed investigations for the year rather than the total number of incidents reported to police; Coming into effect on July 17th, 2015, Bill C-26 increased the maximum penalties for certain sexual offences against children, including failure to comply with orders and probation conditions relating to sexual offences against children. In the UCR, the most serious violation is partially determined by the maximum penalty. As such, changes may affect the most serious violation in an incident reported by police; and in early 2016, the UCR was modified to allow police to report making and distributing child pornography from other child pornography offences.

²Includes: the purchasing of sexual services or communicating for that purpose, receiving a material benefit deriving from the purchase of sexual services, procuring of persons for the purpose of prostitution, and advertising sexual services offered for sale; communicating to provide sexual services for consideration; and impeding traffic to buy or sell sexual service

- In 2021, Yukon's rate for 'other' Criminal Code violations (7,586) per 100,000 population was the third-highest in Canada following the Northwest Territories at 14,856 and Nunavut at 14,144. The national rate was 1,008 per 100,000.
- Comparing 2021 to 2020, Yukon's 'other' Criminal Code violations (3,261) increased by 266 incidents, or 8.9%; and increased by 371 incidents, or 12.8%, compared to 2012.
- In 2021, there were 2,205 incidents of disturb the peace accounting for 67.6% of all 'other' Criminal Code violations in Yukon; 784 incidents of administration of justice violations accounted for 24.0%.

Number of Other Criminal Code Incidents as a Percentage of All Violations, Canada, Provinces and Territories, 2012 to 2021

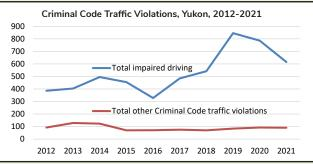


- Over the ten-year period from 2012 to 2021, Yukon's 'other' Criminal Code violations as a percentage of all types of violations ranged from 27.5% (2020) to 38.6% (2013).
- In 2021, Yukon's proportion of 'other' Criminal Code violations (30.0%) was 3.7 percentage points lower than the average over the period of 2011 to 2020 (33.7%).

Criminal Code Traffic Violations, Number of Actual Incidents, Yukon, 2012 to 2021

	2012	2013	2014	2015	2016	2017	2018	2019	2020 ^r	2021
TOTAL CRIMINAL CODE TRAFFIC VIOLATIONS	478	533	618	525	399	559	612	930	878	706
Total impaired driving	386	404	495	455	328	484	542	846	786	615
Operation while impaired causing death (alcohol)	1	0	1	0	0	0	0	2	0	0
Operation while impaired causing bodily harm (alcohol)	3	4	3	2	5	1	3	0	1	1
Operation while impaired (alcohol)	361	384	458	425	297	460	512	780	666	517
Operation while impaired (alcohol and drugs)							0	8	54	45
Operation while impaired (drugs)	12	11	20	12	9	14	18	37	40	33
Impaired operation, failure to provide breath sample	9	5	13	16	17	9	8	0	0	0
Failure or refusal to comply with demand (alcohol)							1	18	25	19
Failure or refusal to comply with demand (alcohol and drugs)							0	1	0	0
Total other Criminal Code traffic violations	92	129	123	70	71	75	70	84	92	91
Dangerous operation, causing bodily harm	2	3	4	1	6	1	3	0	1	0
Dangerous operation of motor vehicle, vessel or aircraft	16	14	37	28	22	23	19	19	26	32
Dangerous operation of motor vehicle evading police	4	2	3	4	5	13	6	28	16	24
Total fail to stop or remain	57	81	57	10	17	22	15	8	7	4
Driving while prohibited	11	29	22	25	21	16	27	29	42	31
Dangerous operation of motor vehicle while street racing	2	0	0	2	0	0	0	0	0	0

- In 2021, Yukon's rate for Criminal Code traffic violations (1,642) per 100,000 population was the third-highest in Canada following the Northwest Territories' at 3,235 and Nunavut at 1,655. The national rate was 311 per 100,000.
- In 2021, there were 706 incidents of *Criminal Code traffic violations* in Yukon, a decrease of 172 incidents, or 19.6%, compared to the figure for 2020 (878 incidents); and an increase of 228 incidents, or 47.7%, compared to 2012 (478 incidents).
- Impaired driving (615 incidents) accounted for 87.1% of the total Criminal Code traffic violations in 2021; other Criminal Code traffic violations (91 incidents) accounted for the remaining 12.9%.



- Over the last ten years, the number of impaired driving incidents ranged from a low of 328 in 2016 to a high of 846 in 2019.
- Comparing 2021 to 2020, the number of impaired driving incidents (615) decreased by 171 incidents, or 21.8%; and increased by 229, or 59.3%, compared to 2012.
- Of the 615 impaired driving incidents in 2021, 517 (84.1%) were due to operation while impaired (alcohol); 45 (7.3%) were operation while impaired (alcohol and drugs); 33 (5.4%) were operation while impaired (drugs); 19 (3.1%) were due to failure or refusal to comply with demand (alcohol); and 1 (0.1%) was operation while impaired causing bodily harm (alcohol).
- Of the 91 'other' Criminal Code traffic violations incidents in 2021, 32 (35.2%) were dangerous operation of motor vehicle, vessel or aircraft; 31 (34.1%) were driving while prohibited; 24 (26.4%) were dangerous operation of motor vehicle evading police; and 4 incidents (4.4%) were fail to stop or remain.

Number of Criminal Code Traffic Incidents as a Percentage of All Violations, Canada, Provinces and Territories, 2012 to 2021

- Over the ten-year period from 2012 to 2021, the share of Yukon's Criminal Code traffic violations to all types of violations has ranged from a low of 4.4% in 2016 to a high of 8.5% in 2019.
- In 2021, Yukon's Criminal Code traffic violations as a percentage of all types of violations (6.5%) was 1.6 percentage points lower than in 2020 (8.1%), and 0.2 percentage points higher than the average for the period of 2011 to 2020 (6.3%).
- Comparing 2021 to 2020, Yukon had the largest decrease in the proportion of Criminal Code traffic violations to all types of violations, at 1.6 percentage points. Northwest Territories was the only Canadian jurisdiction that had an increase, at 0.4 percentage points. British Columbia and Ontario remained the same. All other jurisdictions had a decrease, ranging from 0.9 percentage points in Nunavut to 0.1 percentage points in Manitoba.

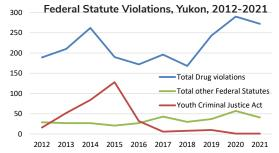


 In 2021, Yukon's proportion of Criminal Code traffic violations (6.5%) was the sixth-highest in Canada following Prince Edward Island (12.6%), Quebec (8.6%), Nova Scotia and Newfoundland and Labrador (6.6%), and Saskatchewan (6.5%)

Federal Statute Violations, Number of Actual Incidents, Yukon, 2012 to 2021

	2012	2013	2014	2015	2016	2017	2018	2019	2020 ^r	2021
TOTAL FEDERAL STATUTE VIOLATIONS	234	289	373	339	231	245	206	290	348	314
Total Drug violations	189	210	262	190	172	196	168	243	290	272
Possession, cannabis (pre-legalization)	98	92	116	100	87	59	44	0	0	0
Possession, cocaine	10	11	22	17	12	17	20	36	32	32
Heroin, possession	0	0	1	0	1	1	0	5	3	4
Other Controlled Drugs and Substances Act, possession	2	3	1	1	2	1	7	3	8	7
Methamphetamines (crystal meth), possession	0	0	1	0	1	1	1	0	1	1
Methylenedioxyamphetamine (ecstasy), possession	4	1	0	0	0	0	0	0	0	0
Opioid (other than heroin), possession	0	0	0	0	0	0	1	1	2	2
Cannabis, trafficking (pre-legalization)	21	20	39	24	17	16	7	0	0	0
Cannabis, importation and exportation (pre-legalization)	0	1	0	0	0	0	0	0	0	0
Cannabis, production (pre-legalization)	4	1	2	2	2	3	0	0	0	0
Cocaine, trafficking	42	66	69	37	43	82	71	165	185	183
Heroin, trafficking	0	1	1	0	1	1	5	1	10	3
Other Controlled Drugs and Substances Act, trafficking	6	13	6	9	4	14	6	20	27	18
Methamphetamines (crystal meth), trafficking	0	0	3	0	0	1	0	0	5	1
Methylenedioxyamphetamine (ecstasy), trafficking	0	0	0	0	0	0	0	0	1	1
Opioid (other than heroin), trafficking	0	0	0	0	0	0	3	1	6	5
Heroin, importation and exportation	1	0	0	0	0	0	0	0	0	0
Other Controlled Drugs and Substances Act, production	0	1	0	0	0	0	0	0	1	0
Methamphetamines (crystal meth), production	1	0	1	0	2	0	0	1	0	0
Total Cannabis Act							3	10	9	15
Possession of illicit or over 30g dried cannabis (or equivalent) by										
adult							0	2	1	2
Possession of over 5g dried cannabis (or										
equivalent) by youth							1	1	0	0
Distribution of cannabis to youth by adult							0	3	2	3
Distribution of cannabis by organization							0	1	0	0
Possession of cannabis for purpose of distributing							0	1	1	4
Sale of cannabis to adult							0	1	2	3
Possession of cannabis for purpose of selling							2	1	2	2
Cultivate, propagate or harvest cannabis by adult							0	0	1	1
Youth Criminal Justice Act	16	52	84	128	32	6	8	10	1	1
Total other Federal Statutes	29	27	27	21	27	43	30	37	57	41
Canada Shipping Act	2	0	0	1	0	0	0	0	2	1
Customs Act	4	3	2	2	0	0	1	1	2	11
Excise Act	0	0	0	0	1	0	0	0	0	0
Total Immigration and Refugee Protection Act	1	0	3	2	0	1	1	0	3	1
Firearms Act	14	9	6	7	16	33	15	21	28	9
Quarantine Act									13	10
Other federal statutes	8	15	16	9	10	9	13	15	9	9
data not available.										

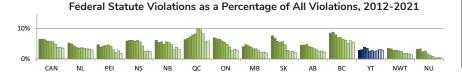
- In 2021, Yukon's rate for Federal Statute violations (730) per 100,000 population was the second-highest in Canada. Northwest Territories' rate was the highest at 789, and the national rate was 210 per 100,000 population.
- There were 314 incidents of Federal Statute violations accounting for 2.9% of all types of violations in Yukon in 2021; a decrease of 34 incidents, or 9.8%, compared to 2020; and an increase of 80, or 34.2%, compared to 2012.



- Of the 314 Federal Statute violations in 2021: 272 (86.6%) were drug violations; 41 (13.1%) were other Federal Statute violations; and 1 (0.3%) was violation of the Youth Criminal Justice Act;.
- Of the 272 drug violations, 211 (77.6%) were trafficking incidents;
 54 (19.9%) were possession; 6 (1.4%) were distribution or sales;
 and 1 (0.3%) was a cultivate, propagate or harvest cannabis incident.
- Comparing 2021 to 2020, drug violations decreased by 34 (9.8%);
 Youth Criminal Justice Act violations remained the same (1); and other Federal Statutes incidents decreased by 16 (28.1%).

Number of Federal Statutes Incidents as a Percentage of All Violations, Canada, Provinces and Territories, 2012 to 2021

- In 2021, the proportion of Yukon's Federal Statute violations to all types of violations was 2.9% and ranked tied with Ontario (2.9%) for the fifth-highest in Canada following Quebec (5.9%); British Columbia (5.4%); New Brunswick (3.1%); and Newfoundland and Labrador (3.0%).
- The 2021 share (2.9%) was 0.3 percentage points lower than the 2020 share (3.2%) and 0.2 percentage points lower than the 10-year (2011 to 2020) average (3.1%).



 Comparing 2021 to 2020, all Canadian jurisdictions had a decrease in the proportion of Federal Statute violations with the exceptions of Quebec (0.3%); and Nunavut which remained virtually the same (0.0%).

		2012	2013	2014	2015	2016	2017	2018	2019	2020 ^r	2021
	Yukon	8,191	9,492	9,731	9,722	9,075	8,803	8,788	10,946	10,886	10,880
	Beaver Creek	43	40	33	57	46	59	40	32	54	54
	Carcross Carmacks	141 180	195 175	255 219	196 141	216 192	199 150	212 175	241 243	234 211	209 238
	Dawson	355	323	358	336	376	337	340	479	422	506
	Faro	46	57	44	80	46	46	43	86	81	78
All Violations	Haines Junction Mayo	159 154	184 256	187 234	152 227	158 171	180 256	170 242	209 351	155 390	164 258
	Old Crow	91	109	134	135	128	113	120	156	145	157
	Pelly Crossing	262	283	291	205	201	204	150	209	296	308
	Ross River Teslin	158 161	144 148	175 147	251 159	163 159	213 158	182 143	295 151	344 171	376 153
	Watson Lake	749	832	620	599	635	546	599	841	890	782
	Whitehorse	5,692	6,746	7,034	7,184	6,584	6,342	6,372	7,653	7,493	7,597
	Yukon	1,458	1,525	1,663	1,539	1,547	1,470	1,587	2,089	2,155	2,175
	Beaver Creek	16	12	4	9	_6	9	6	8	7	11
	Carcross Carmacks	34 33	53 29	52 65	53 25	77 45	59 39	73 46	68 69	65 46	52 78
	Dawson	59	45	69	66	52	65	74	88	70	115
	Faro	4	15	6	15	7	12	11	21	21	21
Violent Criminal	Haines Junction	42	60	47	36	38	42	40	46	38	53
Code Violations	Mayo Old Crow	44 23	49 36	60 34	59 36	40 35	59 25	48 36	61 36	95 37	61 40
	Pelly Crossing	49	70	71	46	38	55	33	49	86	83
	Ross River	35	30	54	67	52	30	34	64	80	63
	Teslin Watson Lake	37 184	33 178	20 109	43 120	22 127	28 131	13 145	28 177	39 215	35 206
	Whitehorse	898	915	1,072	964	1,008	916	1,028	1,374	1,356	206 1,357
					3.609						
	Yukon Beaver Creek	3,131 14	3,485 16	3,416 18	3,609 39	3,459 31	3,598 36	3,850 18	4,562 19	4,510 17	4,424 25
	Carcross	42	54	74	66	67	72	62	69	73	66
	Carmacks	59	62	70	46	56	50	87	89	95	74
	Dawson Faro	160 18	158 18	130 23	141 41	133 20	136 21	140 23	223 37	180 44	194 38
	Haines Junction	81	91	82	44	61	72	68	63	50	58
Property Crime	Mayo	49	104	90	88	56	90	111	158	164	112
	Old Crow	39	26	35	46	51	56	48	36	45	54
	Pelly Crossing Ross River	102 56	107 68	122 70	71 120	90 62	70 101	77 88	80 168	127 206	135 234
	Teslin	76	83	82	77	76	46	66	66	74	70
	Watson Lake	259	294	240	222	222	201	215	308	322	278
	Whitehorse	2,176	2,404	2,380	2,608	2,534	2,647	2,847	3,246	3,113	3,086
	Yukon	2,890	3,660	3,661	3,710	3,439	2,931	2,533	3,075	2,995	3,261
	Beaver Creek Carcross	7 46	5 56	3 63	5 53	7 43	9 41	13 51	3 46	14 50	8 51
	Carmacks	62	67	52	33	57	39	30	48	36	53
	Dawson	89	92	110	83	145	108	81	129	118	128
Other Cultural I	Faro Haines Junction	17 25	14 22	9 38	16 45	14 42	7 43	4 43	18 65	12 36	11 24
Other Criminal Code Violations	Mayo	25 30	22 61	58 52	45 56	42 51	43 59	43 55	82	36 71	24 52
Code Violations	Old Crow	25	28	39	33	27	24	26	40	34	34
	Pelly Crossing	80	89	89	71	52	53	30	46	51	53
	Ross River Teslin	51 33	36 21	37 38	46 22	36 46	60 62	39 49	35 33	26 41	59 31
	Watson Lake	240	268	197	201	239	184	205	284	295	230
	Whitehorse	2,185	2,901	2,934	3,046	2,680	2,242	1,907	2,246	2,211	2,527
	Yukon	478	533	618	525	399	559	612	930	878	706
	Beaver Creek	2	1	1	3	1	3	1	1	6	3
	Carcross Carmacks	15 23	15 15	24 24	12 25	14 25	16 17	11 9	52 22	39 31	26 28
	Dawson	36	25	31	24	33	22	32	31	27	42
	Faro	5	8	6	8	3	4	3	8	4	5
Criminal Code	Haines Junction	9	8	15	20	10	18	13	30	29	28
Traffic Violations	Mayo Old Crow	24 3	29 11	17 18	13 18	16 10	17 3	13 5	22 32	37 24	19 29
	Pelly Crossing	27	15	8	13	16	23	10	30	27	26
	Ross River	7	8	11	15	9	17	16	27	23	18
	Teslin	9 45	8 62	6 35	13 34	12 33	13 24	12 22	21 51	16 39	15 40
	Watson Lake Whitehorse		62 338			33 217			51 603		49 418
	vvnitenorse	273	328	422	327	217	382	465	603	576	418

Number of Actual Incidents, by Type of Violation, Yukon Rural RCMP Detachment Areas, 2012 to 2021, cont'd...

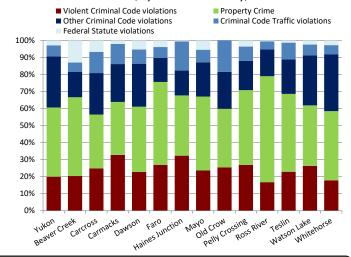
		2012	2013	2014	2015	2016	2017	2018	2019	2020 ^r	2021
	Yukon	234	289	373	339	231	245	206	290	348	314
	Beaver Creek	4	6	7	1	1	2	2	1	10	7
	Carcross	4	17	42	12	15	11	15	6	7	14
	Carmacks	3	2	8	12	9	5	3	15	3	5
	Dawson	11	3	18	22	13	6	13	8	27	27
	Faro	2	2	0	0	2	2	2	2	0	3
Federal Statute	Haines Junction	2	3	5	7	7	5	6	5	2	1
Violations	Mayo	7	13	15	11	8	31	15	28	23	14
Violationo	Old Crow	1	8	8	2	5	5	5	12	5	0
	Pelly Crossing	4	2	1	4	5	3	0	4	5	11
	Ross River	9	2	3	3	4	5	5	1	9	2
	Teslin	6	3	1	4	3	9	3	3	1	2
	Watson Lake	21	30	39	22	14	6	12	21	19	19
	Whitehorse	160	198	226	239	145	155	125	184	237	209

Number of Actual Incidents, All Violation Types, Yukon Rural RCMP Detachment Areas, 2020 to 2021

	2020 ^r	2021		% change '20 to '21
Yukon	10,886	10,880	-6	-0.1%
Beaver Creek	54	54	0	0.0%
Carcross	234	209	-25	-10.7%
Carmacks	211	238	27	12.8%
Dawson	422	506	84	19.9%
Faro	81	78	-3	-3.7%
Haines Junction	155	164	9	5.8%
Mayo	390	258	-132	-33.8%
Old Crow	145	157	12	8.3%
Pelly Crossing	296	308	12	4.1%
Ross River	344	376	32	9.3%
Teslin	171	153	-18	-10.5%
Watson Lake	890	782	-108	-12.1%

- In 2021, police reported a total of 10,880 criminal incidents in Yukon: 2,175 violent Criminal Code violations; 4,424 property crimes; 3,261 'other' Criminal Code violations; 706 Criminal Code traffic violations; and 314 Federal Statute violations.
- Of the 10,880 criminal incidents in 2021: 20.0% were violent Criminal Code violations; 40.7% were property crimes; 30.0% were 'other' Criminal Code violations; 6.5% were Criminal Code traffic violations; and 2.9% were Federal Statute violations.

Violation Type as a Percentage of Total Number of Actual Incidents, by Yukon Community, 2021



- Comparing 2021 to 2020, the total number of criminal incidents in Yukon decreased by 6 incidents, or 0.1%. The largest percentage decrease was in Mayo at 33.8%; from 390 incidents in 2020 to 258 incidents in 2021.
- In 2021, property crimes represented the highest proportion of all violations in all Yukon communities, while Federal Statutes violations represented the lowest (with the exception of Beaver Creek where the proportion was the lowest for Criminal Code traffic violations).

The definition of 'founded' incidents was updated in January 2018 to read: "An incident is founded if, after police investigation, it has been determined that the reported offence did occur or was attempted (even if the charged/suspect chargeable (CSC) is unknown) or there is no credible evidence to confirm that the reported incident did not take place. This includes third party reports that fit these criteria."

Police reported statistics may be affected by differences in the way police services deal with minor offences. In some instances, police or municipalities might chose to deal with some minor offences using municipal by-laws or provincial provisions rather than Criminal Code provisions. Counts are based on the most serious violation in the incident.

Source: Statistics Canada data tables 35-10-0177-01 and 35-10-0185-01.
Populations are based upon July 1 estimates from Statistics Canada, Demography Division.
For more information on the Incident-based Crime Reporting Survey:
http://www23.statcan.gc.ca/imdb/p2SV.pl?Function=getSurvey&lang=en&db=imdb&adm=8&dis=2&SDDS=3302

