

Yukon Fuel Price Survey February 2023

Retail Motor Fuel Prices, by Community

| | Regular gasoline % change | | | Premium gasoline % change | | | | Diesel | | | Propane % change | | |
|------------------|------------------------------|--------------------------|--------------------------|---------------------------|--------------------------|--------------------------|-------|--------------------------|--------------------------|-------|--------------------------|--------------------------|--|
| - | | | | | | | | | | | | | |
| | Price | Jan '23 to Feb '23 | Feb '22 to Feb '23 | Price | Jan '23 to Feb '23 | Feb '22 to Feb '23 | Price | Jan '23 to Feb '23 | Feb '22 to Feb '23 | Price | Jan '23 to Feb '23 | Feb '22 to Feb '23 | |
| Whitehorse | 165.2 | -2.7% | 3.2% | 180.8 | -2.2% | 5.6% | 207.7 | -1.6% | 28.8% | 138.2 | 0.3% | 7.8% | |
| Beaver Creek | 199.9 | 0.0% | 11.1% | 249.9 | 0.0% | 29.5% | 249.9 | 0.0% | 35.2% | | | | |
| Burwash Landing | | | | | | | | | | | | | |
| Carcross | 179.9 | 0.0% | 5.9% | | | | 214.9 | -2.3% | 26.5% | | | | |
| Carmacks | 174.9 | -2.8% | 0.0% | 199.4 | 1.3% | 7.8% | 231.4 | -2.3% | 32.3% | | | | |
| Dawson City | 191.2 | 0.5% | 12.6% | 215.7 | 1.4% | 17.9% | 232.1 | 1.7% | 36.9% | | | | |
| Destruction Bay | 165.9 | -3.5% | -4.0% | 185.9 | -2.1% | -1.6% | 204.9 | -2.4% | 11.4% | 186.9 | 0.0% | 0.0% | |
| Eagle Plains | 215.0 | 0.0% | 25.0% | | | | 240.0 | 1.1% | 33.3% | 180.0 | -1.4% | 25.0% | |
| Faro | 179.9 | 0.0% | 5.9% | | | | 229.9 | 0.0% | 36.9% | | | | |
| Haines Junction | 173.2 | -2.8% | 5.8% | 188.9 | 0.0% | 9.3% | 224.9 | 0.0% | 34.9% | | | | |
| Jake's Corner | 169.9 | 0.0% | 6.3% | 187.9 | 0.0% | 9.9% | 209.9 | 0.0% | 28.9% | | | | |
| Мауо | 175.4 | -1.4% | 6.4% | | | | 215.4 | -1.1% | 28.3% | | | | |
| Pelly Crossing | 182.9 | 0.0% | | 219.9 | 12.0% | | 201.9 | -4.3% | | | | | |
| Ross River | 174.9 | -2.8% | 0.0% | | | | 231.4 | -2.3% | 27.3% | | | | |
| Stewart Crossing | 179.9 | 0.0% | 5.9% | 197.9 | 0.0% | 9.4% | 219.9 | 0.0% | 27.2% | | | | |
| Teslin | 168.9 | -2.9% | 3.1% | 179.9 | -2.7% | 5.3% | 208.9 | -2.3% | 25.5% | 125.0 | 0.0% | 13.6% | |
| Watson Lake | 165.2 | -1.5% | 4.0% | 195.7 | 0.0% | 13.8% | 208.4 | -2.9% | 29.5% | 160.0 | 0.0% | 23.1% | |

Notes to readers:

• All prices are Canadian cents per litre, including all applicable taxes.

Communities with multiple gas stations have an average price for the

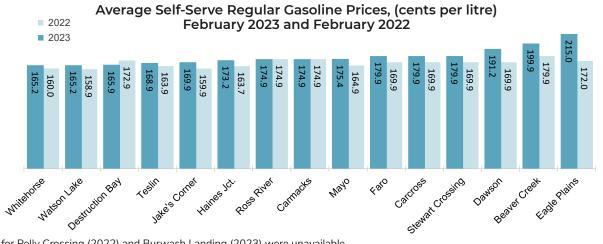
indicates this information was not available for the reporting period. .. indicates not applicable, or this service was not available in this

reporting period.

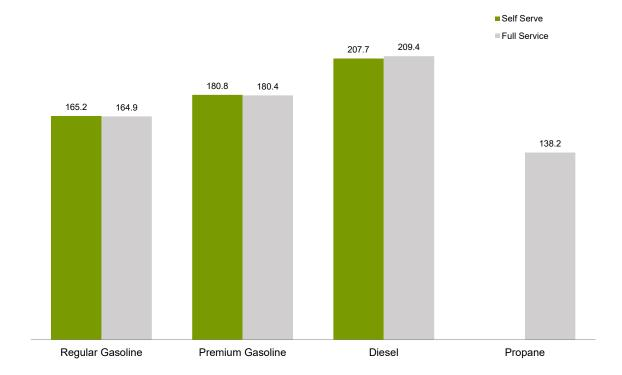
In February 2023, average regular self-serve gasoline prices ranged from 165.2¢ per litre in Whitehorse and Watson Lake to 215.0¢ per litre in Eagle Plains; a difference of 49.8¢. Comparing February 2023 to February 2022:

community at this time.

- Regular self-serve gasoline prices increased in all Yukon communities except Carmacks and Ross River, where it remained unchanged; and Destruction Bay, which decreased by 4.0% — the largest percentage increase was in Eagle Plains (25.0%).
- **Diesel self-serve** prices increased in all Yukon communities the largest percentage increase was in Dawson City and Faro (36.9%).
- In communities offering full-serve propane fuel services, prices increased in all Yukon communities with the • exception of Destruction Bay (unchanged) – the largest percentage increase was in Eagle Plains (25.0%).

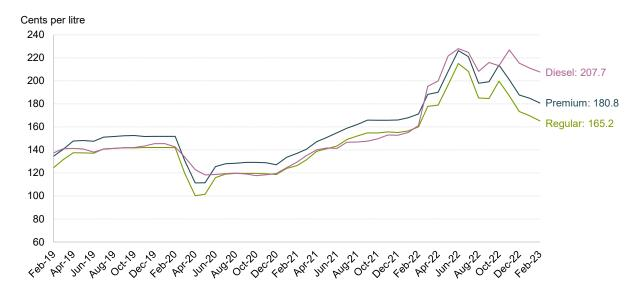


Prices for Pelly Crossing (2022) and Burwash Landing (2023) were unavailable.



Average Fuel Prices, as of February 2023 (cents per litre)

Average Self-Serve Bi-weekly Motor Fuel Prices, Whitehorse February 2019 - February 2023



Residential Fuel Prices, by Community

| | | Furnace Oil | | А | rctic Stove O | il | Propane (500-gallon tank) | | | |
|------------------|-------|--------------------------|--------------------------|-------|--------------------------|--------------------------|---------------------------|--------------------------|--------------------------|--|
| - | | % cha | nge | | % cha | nge | % change | | | |
| - | Price | Jan '23 to Feb '23 | Feb '22 to Feb '23 | Price | Jan '23 to Feb '23 | Feb '22 to Feb '23 | Price | Jan '23 to Feb '23 | Feb '22 to Feb '23 | |
| Whitehorse | 192.2 | -8.4% | 25.8% | 186.9 | -7.1% | 19.7% | | | | |
| Beaver Creek | 201.1 | -3.5% | 27.5% | 194.1 | -3.5% | 14.2% | | | | |
| Burwash Landing | 197.9 | -4.1% | 27.2% | 202.1 | -3.5% | 34.6% | | | | |
| Carcross | 197.1 | -3.5% | 28.2% | 186.9 | -5.8% | 15.1% | | | | |
| Carmacks | 197.9 | -3.6% | 28.1% | 189.5 | -5.5% | 15.2% | | | | |
| Dawson City | 212.0 | -3.6% | 31.7% | 212.8 | -1.5% | 30.9% | | | | |
| Destruction Bay | 199.0 | -3.6% | 27.9% | 190.8 | -5.6% | 14.9% | | | | |
| Faro | 200.0 | -3.5% | 27.7% | 197.3 | -2.9% | 20.4% | | | | |
| Haines Junction | 197.9 | -3.6% | 28.1% | 189.5 | -5.5% | 15.2% | | | | |
| Marsh Lake | 197.1 | -3.6% | 28.2% | 186.9 | -5.9% | 15.1% | | | | |
| Мауо | 206.0 | -4.7% | 35.4% | 202.4 | -4.6% | 24.6% | | | | |
| Pelly Crossing | 199.2 | -3.6% | 27.8% | 190.9 | -5.6% | 14.9% | | | | |
| Ross River | 195.8 | -5.8% | 24.6% | 196.6 | -4.7% | 13.9% | | | | |
| Stewart Crossing | 199.5 | -3.6% | 27.8% | 202.7 | -3.5% | 27.2% | | | | |
| Tagish | 199.9 | -2.2% | 29.2% | 186.9 | -5.9% | 14.7% | | | | |
| Teslin | 197.9 | -3.6% | 27.9% | 189.5 | -5.5% | 15.1% | | | | |
| Watson Lake | 201.1 | -3.5% | 27.5% | 196.7 | -4.7% | 15.3% | | | | |

Notes to readers:

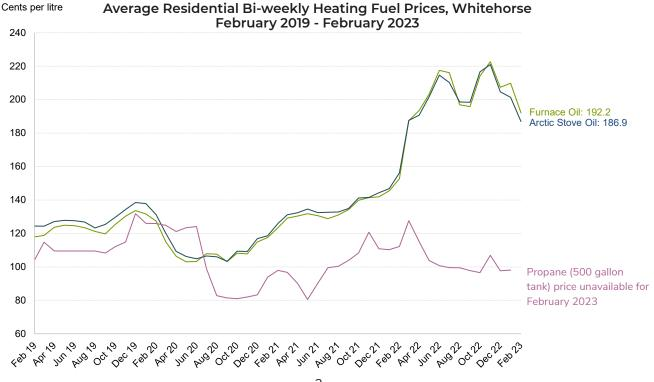
All prices are Canadian cents per litre, including all applicable taxes.

.. indicates this information was not available for the reporting period.

• ... indicates not applicable, or this service was not available in this community at this time.

Comparing February 2023 to February 2022:

- Furnace oil prices increased in all Yukon communities the largest percentage increase was in Mayo (35.4%);
- Arctic stove oil prices increased in all Yukon communities the largest percentage increase was in Burwash Landing (34.6%); and
- Propane (500 gallon tank) prices were unavailable for February 2023.



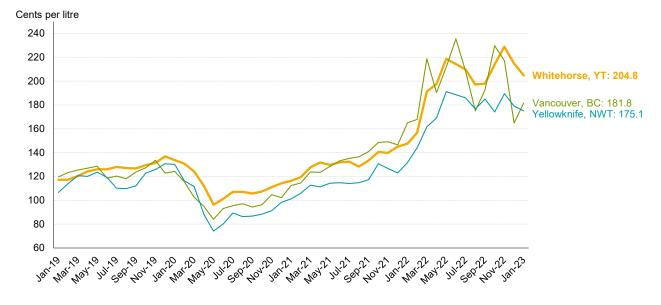
Monthly Average Retail Prices for Gasoline and Fuel Oil - by geography

The data in the following charts are sourced from Statistics Canada's data tables (Table: 18-10-0001-01).



Monthly Average Gasoline Prices, January 2019 to January 2023

Monthly Average Heating Fuel Oil Prices, January 2019 to January 2023



Source: Statistics Canada. Table 18-10-0001-01 (accessed: 2023-02-22).

Looking for detailed data?

Detailed and downloadable fuel price data is available by Yukon community on the Community Statistics website.

View detailed fuel data

Next release: March 22, 2023

Government of Yukon | Department of Finance, Yukon Bureau of Statistics PO Box 2703 (B-4), Whitehorse, Yukon Y1A 2C6 | Yukon.ca/bureau-of-statistics T 867-667-5640 | F 867-393-6203 | E ybsinfo@yukon.ca

