

Yukon Fuel Price Survey February 2024

Retail Motor Fuel Prices, by Community

| | Regular gasoline | | | Premium gasoline % change | | | Diesel | | | Propane | | |
|------------------|------------------|--------------------------|---------------------------------------|---------------------------|--------------------------|---------------------------------------|--------|--------------------------|---------------------------------------|---------|--------------------------|---------------------------------------|
| | | | | | | | | | | | % ch | % change |
| | Price | Jan '24 to Feb '24 | Feb '23 ['] to Feb '24 | Price | Jan '24 to Feb '24 | Feb '23 ^r to Feb '24 | Price | Jan '24 to Feb '24 | Feb '23 ['] to Feb '24 | Price | Jan '24 to Feb '24 | Feb '23 ['] to Feb '24 |
| Whitehorse | 169.4 | 0.1% | 2.7% | 188.9 | 0.1% | 4.2% | 189.4 | 0.0% | -8.4% | 140.6 | 1.2% | 1.7% |
| Beaver Creek | 204.9 | 0.0% | 2.5% | 219.9 | 0.0% | -12.0% | 239.9 | 0.0% | -4.0% | | | |
| Burwash Landing | 169.9 | -5.6% | | 179.9 | -5.3% | | 189.9 | -9.5% | | | | |
| Carcross | 179.9 | 0.0% | 0.0% | | | | 199.9 | 0.0% | -7.0% | | | |
| Carmacks | 179.9 | 0.0% | 2.9% | 197.4 | 1.3% | -1.0% | 206.9 | 0.5% | -10.6% | | | |
| Dawson City | 190.7 | -0.3% | -0.8% | 212.3 | 0.0% | -0.9% | 215.6 | -0.2% | -6.5% | 149.0 | -0.6% | |
| Destruction Bay | 169.9 | -1.5% | 2.4% | 189.9 | -1.3% | 2.2% | 195.9 | -6.0% | -4.4% | 186.9 | 0.0% | 0.0% |
| Eagle Plains | | | | | | | | | | | | |
| Faro | 179.9 | 0.0% | 0.0% | | | | 204.9 | 0.0% | -10.9% | | | |
| Haines Junction | 178.2 | 2.9% | 2.9% | 197.7 | 2.7% | 4.7% | 206.2 | 1.6% | -8.3% | | | |
| Jake's Corner | 165.9 | 0.0% | -2.4% | 189.9 | 0.0% | 1.1% | 189.9 | 0.0% | -9.5% | | | |
| Mayo | 178.2 | -0.1% | 3.0% | | | | 198.2 | -0.1% | -6.9% | | | |
| Pelly Crossing | 185.9 | 0.0% | 1.6% | 205.9 | 0.0% | -6.4% | 205.9 | 0.0% | 2.0% | | | |
| Ross River | 179.9 | 0.0% | 2.9% | | | | 205.9 | 0.0% | -11.0% | | | |
| Stewart Crossing | 179.9 | 0.0% | 0.0% | 198.9 | 0.0% | 0.5% | 199.9 | 0.0% | -9.1% | | | |
| Teslin | 173.5 | -3.9% | 2.7% | 193.9 | -4.9% | 7.8% | 191.5 | -1.5% | -8.4% | 150.0 | 0.0% | 20.0% |
| Watson Lake | 169.1 | 0.9% | 2.7% | 204.9 | 0.0% | 8.5% | 188.7 | -1.7% | -9.4% | 160.0 | 0.0% | 0.0% |

Notes to readers:

• All prices are Canadian cents per litre, including all applicable taxes.

indicates data have been revised. r

indicates this information was not available for the reporting period.

Communities with multiple gas stations have an average price for the reporting period

indicates not applicable, or this service was not available in this community at this time.

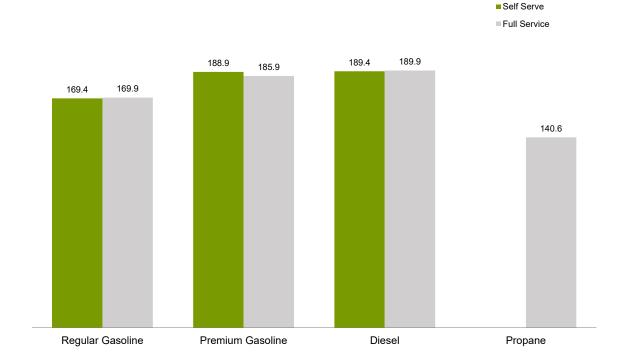
In February 2024, average **regular self-serve** gasoline prices ranged from 165.9¢ per litre at Jake's Corner to 204.9¢ per litre in Beaver Creek; a difference of 39.0¢. Comparing February 2024 to February 2023:

- Regular self-serve gasoline prices increased in 10 communities with the largest percentage increase in Mayo (3.0%); decreased in two communities with the largest percentage decrease in Jake's Corner (3.9%); remained the same in three communities. Data were not available in Eagle Plains and Burwash Landing.
- Diesel self-serve prices decreased in all Yukon communities except Pelly Crossing (2.0%) the largest percentage decrease was in Ross River (11.0%).
- In communities offering full-serve propane fuel services, where data was available, prices increased in Whitehorse and Teslin; and remained the same in Watson Lake and Destruction Bay.



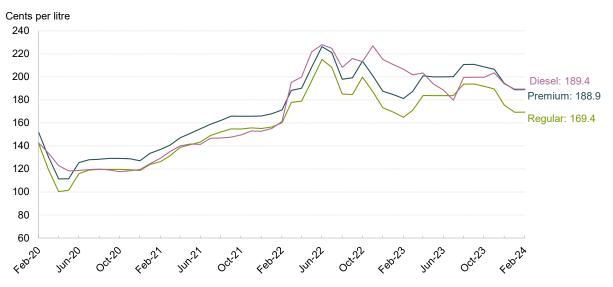
Average Self-Serve Regular Gasoline Prices, cents per litre,

Note: Data for the period November 2022 to January 2024 have been revised.



Average Fuel Prices, February 2024 (cents per litre)

Average Self-Serve Bi-weekly Motor Fuel Prices, Whitehorse February 2020 - February 2024



Note: Data for the period November 2022 to January 2024 have been revised.

Residential Fuel Prices, by Community

| | | Furnace Oil | | A | rctic Stove O | vil | Propane (home heating) % change | | | |
|-------------------|-------|--------------------------|---------------------------------------|-------|--------------------------|---------------------------------------|------------------------------------|--------------------------|---------------------------------------|--|
| - | | % cha | inge | | % cha | nge | | | | |
| _ | Price | Jan '24 to Feb '24 | Feb '23 [′] to Feb '24 | Price | Jan '24 to Feb '24 | Feb '23 [′] to Feb '24 | Price | Jan '24 to Feb '24 | Feb '23 [′] to Feb '24 | |
| Whitehorse | 168.3 | 1.8% | -11.4% | 166.3 | 1.3% | -13.0% | 106.4 | 2.0% | | |
| Beaver Creek | 171.3 | 0.0% | -14.8% | 174.4 | 0.0% | -13.0% | 112.5 | 3.6% | | |
| Burwash Landing | 169.3 | 0.0% | -14.5% | 170.2 | 0.0% | -15.8% | 112.5 | | | |
| Carcross | 167.3 | 0.0% | -15.1% | 167.2 | -1.2% | -15.5% | 107.2 | 4.1% | | |
| Carmacks | 168.1 | 0.0% | -15.1% | 169.1 | -1.2% | -15.4% | 112.5 | 3.6% | | |
| Dawson City | 170.8 | -2.4% | -16.5% | 172.4 | -2.4% | -16.4% | 112.5 | 3.6% | | |
| Destruction Bay | 169.2 | 0.0% | -15.0% | 172.3 | 0.0% | -14.3% | | | | |
| Faro | 170.2 | 0.0% | -14.9% | 173.3 | 0.0% | -14.5% | 112.5 | 3.6% | | |
| Haines Junction | 168.1 | 0.0% | -15.1% | 169.1 | -1.2% | -15.4% | 107.2 | 3.7% | | |
| Marsh Lake | 167.3 | 0.0% | -15.1% | 167.2 | -1.2% | -15.5% | | | | |
| Мауо | 169.6 | -0.3% | -15.1% | 171.2 | -0.3% | -15.8% | 112.5 | 3.6% | | |
| Pelly Crossing | 169.1 | 0.0% | -15.1% | 170.8 | -1.2% | -15.2% | 112.5 | | | |
| Ross River | 162.8 | 1.2% | -16.8% | 173.9 | 0.0% | -15.4% | 112.5 | 3.6% | | |
| Stewart Crossing | 169.7 | 0.0% | -14.9% | 172.9 | 0.0% | -14.7% | 112.5 | 1.9% | | |
| Tagish | 167.3 | 0.0% | -16.3% | 167.2 | -1.2% | -15.5% | 107.2 | 4.1% | | |
| Teslin | 168.1 | 0.0% | -15.1% | 169.1 | -1.2% | -15.4% | 107.2 | 3.7% | | |
| Watson Lake | 171.3 | 0.0% | -14.8% | 174.4 | 0.0% | -15.2% | 103.9 | 3.9% | | |
| Notes to readers: | | | | | | | | | | |

Notes to readers:

• All prices are Canadian cents per litre, including all applicable taxes.

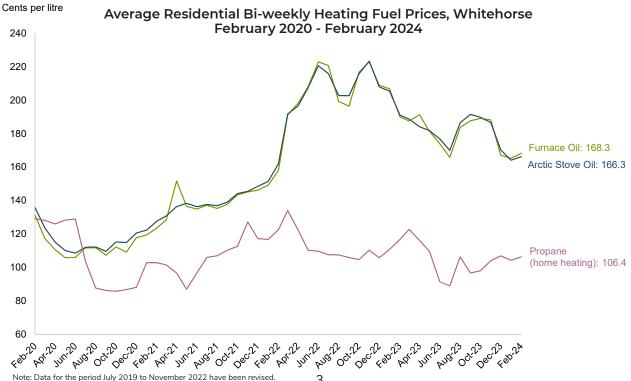
r indicates data have been revised. ٠

.. indicates this information was not available for the reporting period.

... indicates not applicable, or this service was not available in this community at this time.

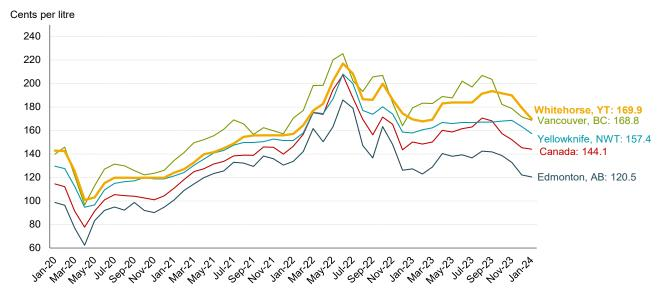
Comparing February 2024 to February 2023:

- Furnace oil prices decreased in all Yukon communities the largest percentage decrease was in Ross River (16.8%);
- Arctic stove oil prices decreased in all Yukon communities the largest percentage decrease was in Dawson City (16.4%); and
- Propane (home heating) February 2024 percentage changes are not applicable as data were not available for February 2023.



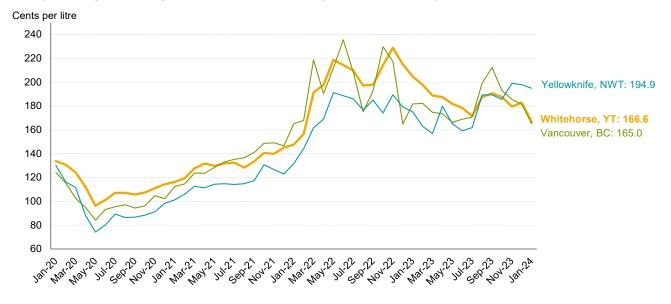
Monthly Average Retail Prices for Gasoline and Fuel Oil - by geography

The data in the following charts are sourced from Statistics Canada's data tables (Table: 18-10-0001-01).



Monthly Average Gasoline Prices, January 2020 to January 2024

Monthly Average Heating Fuel Oil Prices, January 2020 to January 2024



Source: Statistics Canada. Table 18-10-0001-01 (accessed: 2024-01-25).

Looking for detailed data?

Detailed and downloadable fuel price data is available by Yukon community on the Community Statistics website.

View detailed fuel data

Next release: March 25, 2024

Government of Yukon | Department of Finance, Yukon Bureau of Statistics PO Box 2703 (B-4), Whitehorse, Yukon Y1A 2C6 | Yukon.ca/bureau-of-statistics T 867-667-5640 | F 867-393-6203 | E ybsinfo@yukon.ca

