## Yukon Bureau of Statistics



# Yukon Fuel Price Survey January 2024

## **Retail Motor Fuel Prices, by Community**

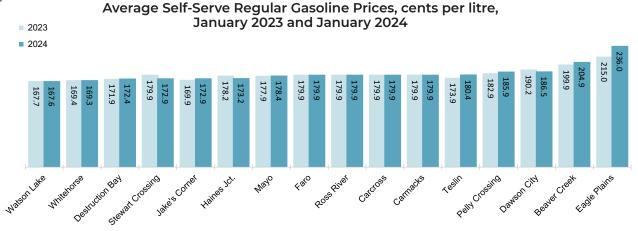
	Regular gasoline % change			Premium gasoline % change				Diesel			Propane		
•							% change			% change			
	Price	Dec '23 to Jan '24	Jan '23 to Jan '24	Price	Dec '23 to Jan '24	Jan '23 to Jan '24	Price	Dec '23 to Jan '24	Jan '23 to Jan '24	Price	Dec '23 to Jan '24	Jan '23 to Jan '24	
Whitehorse	169.3	-3.4%	-0.1%	188.7	-2.9%	2.2%	189.3	-2.4%	-10.2%	139.0	0.2%	0.9%	
Beaver Creek	204.9	0.0%	2.5%	219.9	0.0%	-12.0%	239.9	0.0%	-4.0%				
Burwash Landing	179.9	0.0%		189.9	0.0%		209.9	0.4%					
Carcross	179.9	-10.0%	0.0%				199.9	-9.1%	-9.1%				
Carmacks	179.9	-4.8%	0.0%	194.9	-4.9%	-1.0%	205.9	-4.7%	-13.1%				
Dawson City	186.5	-5.0%	-2.0%	207.0	-1.4%	-2.6%	215.2	-1.3%	-5.7%	149.9	0.6%		
Destruction Bay	172.4	-4.2%	0.3%	192.4	-6.3%	1.3%	208.4	-1.7%	-0.7%	186.9	-1.1%	0.0%	
Eagle Plains	236.0		9.8%				245.0		3.2%	180.0		-1.4%	
Faro	179.9	-10.0%	0.0%				204.9	-6.8%	-10.9%				
Haines Junction	173.2	-10.2%	-2.8%	192.6	-5.1%	1.9%	202.9	-3.5%	-9.8%				
Jake's Corner	172.9	-3.9%	1.8%	194.4	-2.3%	3.5%	194.9	2.6%	-7.1%				
Mayo	178.4	-9.6%	0.3%				198.4	-3.4%	-8.9%				
Pelly Crossing	185.9	-7.0%	1.6%	205.9	-4.6%	4.8%	205.9	-6.4%	-2.4%				
Ross River	179.9	-10.0%	0.0%				205.9	-8.9%	-13.1%				
Stewart Crossing	172.9	-9.0%	-3.9%	194.4	-7.4%	-1.8%	194.9	-2.5%	-11.4%				
Teslin	180.4	-3.5%	3.7%	203.9	-4.7%	10.3%	194.4	-1.3%	-9.1%	150.0	0.0%	20.0%	
Watson Lake	167.6	-6.1%	-0.1%	204.9	-2.8%	4.7%	191.9	-5.5%	-10.6%	160.0	0.0%	0.0%	

#### Notes to readers:

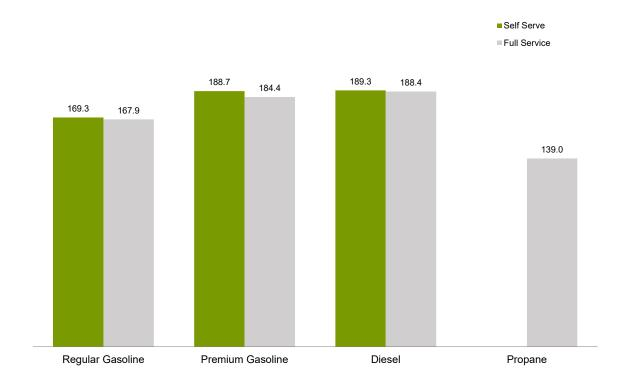
- All prices are Canadian cents per litre, including all applicable taxes.
- Communities with multiple gas stations have an average price for the reporting period.
- .. indicates this information was not available for the reporting period.
- ... indicates not applicable, or this service was not available in this community at this time.

In January 2024, average **regular self-serve** gasoline prices ranged from 167.6¢ per litre in Watson Lake to 236.0 per litre in Eagle Plains; a difference of 68.4¢. Comparing January 2024 to January 2023:

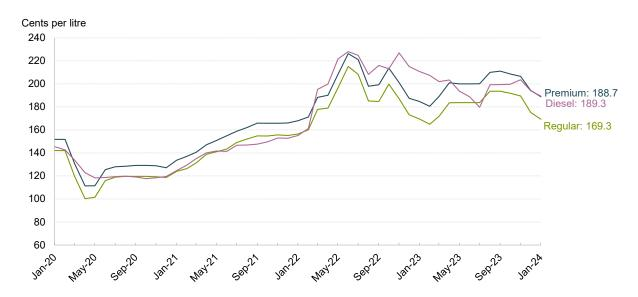
- Regular self-serve gasoline prices increased in seven communities with the largest percentage increase in Eagle Plains (9.8%); decreased in five communities with the largest percentage decrease in Stewart Crossing (3.9%); remained the same in four communities; and was not available in Burwash Landing.
- **Diesel self-serve** prices decreased in all Yukon communities except Eagle Plains (3.2%) the largest percentage decrease was in Carmacks and Ross River (13.1%).
- In communities offering **full-serve propane** fuel services, where data was available, prices increased in Whitehorse and Teslin; decreased in Eagle Plains; and remained the same in Watson Lake and Destruction Bay.



## Average Fuel Prices, January 2024 (cents per litre)



### Average Self-Serve Bi-weekly Motor Fuel Prices, Whitehorse January 2020 - January 2024



## **Residential Fuel Prices, by Community**

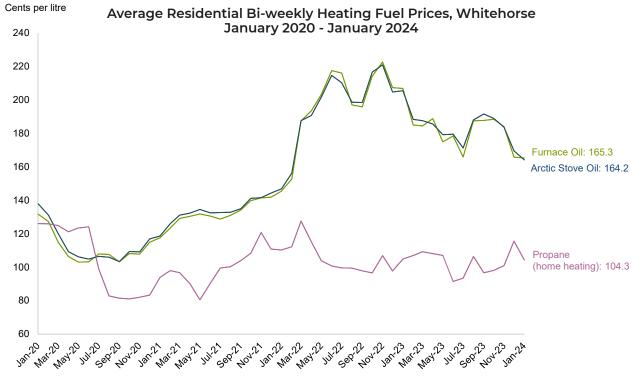
		Furnace Oil		Α	rctic Stove O	il	Propane (home heating) % change			
-		% cha	nge		% cha	nge				
<u>-</u>	Price	Dec '23 to Jan '24	Jan '23 to Jan '24	Price	Dec '23 to Jan '24	Jan '23 to Jan '24	Price	Dec '23 to Jan '24	Jan '23 to Jan '24	
Whitehorse	165.3	-0.3%	-20.1%	164.2	-3.2%	-20.1%	104.3	-9.7%	-0.5%	
Beaver Creek	171.3	0.0%	-17.8%	174.4	0.0%	-15.7%	108.6			
Burwash Landing	169.3	0.0%	-18.0%	170.2	-2.1%	-18.8%				
Carcross	167.3	0.0%	-18.2%	169.2	-3.7%	-17.2%	103.0			
Carmacks	168.1	0.0%	-18.1%	171.1	-3.7%	-17.0%	108.6		-1.3%	
Dawson City	175.0	-1.4%	-20.4%	176.6	-1.4%	-20.2%	108.6		-1.3%	
Destruction Bay	169.2	0.0%	-18.0%	172.3	0.0%	-17.1%				
Faro	170.2	0.0%	-17.9%	173.3	0.0%	-16.5%	108.6		-1.3%	
Haines Junction	168.1	0.0%	-18.1%	171.1	-3.9%	-17.0%	103.4		-6.1%	
Marsh Lake	167.3	0.0%	-18.2%	169.2	-4.5%	-17.2%				
Mayo	170.1	-1.4%	-21.4%	171.7	-1.4%	-20.5%	108.6		-1.3%	
Pelly Crossing	169.1	-0.2%	-18.1%	172.8	-3.6%	-16.9%				
Ross River	160.9	-4.2%	-20.9%	173.9	0.0%	-17.9%	108.6		-1.3%	
Stewart Crossing	169.7	0.0%	-18.0%	172.9	0.0%	-17.7%	110.4			
Tagish	167.3	0.0%	-19.3%	169.2	-3.7%	-17.2%	103.0			
Teslin	168.1	0.0%	-18.1%	171.1	-3.9%	-17.0%	103.4		-3.8%	
Watson Lake	171.3	0.0%	-17.8%	174.4	0.0%	-17.7%	100.0		-1.4%	

Notes to readers:

- All prices are Canadian cents per litre, including all applicable taxes.
- .. indicates this information was not available for the reporting period.
- ... indicates not applicable, or this service was not available in this community at this time.

#### Comparing January 2024 to January 2023:

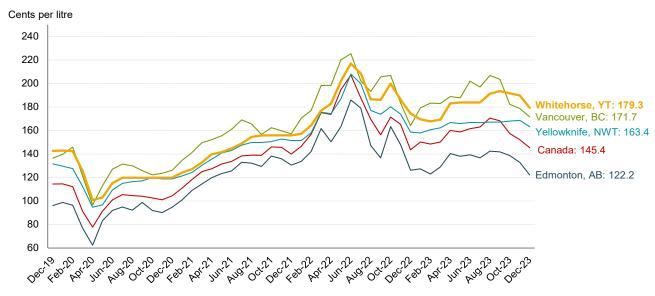
- **Furnace oil** prices decreased in all Yukon communities the largest percentage decrease was in Mayo (21.4%);
- Arctic stove oil prices decreased in all Yukon communities the largest percentage decrease was in Mayo (20.5%); and
- **Propane** (home heating) prices decreased in all Yukon communities the largest percentage decrease was in Haines Junction (6.1%)



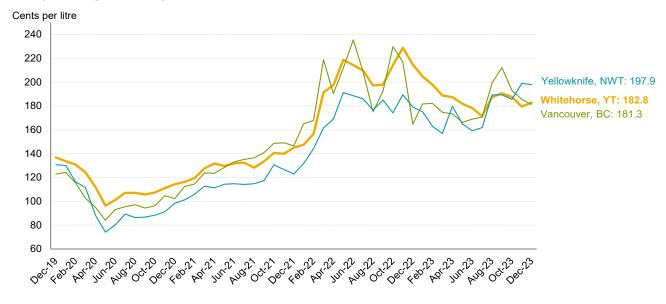
## Monthly Average Retail Prices for Gasoline and Fuel Oil - by geography

The data in the following charts are sourced from Statistics Canada's data tables (Table: 18-10-0001-01).

#### Monthly Average Gasoline Prices, December 2019 to December 2023



#### Monthly Average Heating Fuel Oil Prices, December 2019 to December 2023



Source: Statistics Canada. Table 18-10-0001-01 (accessed: 2024-01-25).

#### Looking for detailed data?

Detailed and downloadable fuel price data is available by Yukon community on the Community Statistics website.

View detailed fuel data

Next release: February 26, 2024

