Yukon Bureau of Statistics



Yukon Fuel Price Survey May 2023

Retail Motor Fuel Prices, by Community

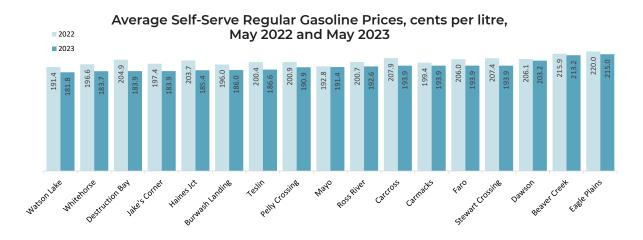
| | Regular gasoline | | | Premium gasoline | | | Diesel | | | Propane | | |
|------------------|------------------|--------------------------|--------------------------|------------------|--------------------------|--------------------------|----------|--------------------------|--------------------------|----------|--------------------------|--------------------------|
| • | % change | | | % change | | | % change | | | % change | | |
| | Price | Apr '23 to May '23 | May '22 to May '23 | Price | Apr '23 to May '23 | May '22 to May '23 | Price | Apr '23 to May '23 | May '22 to May '23 | Price | Apr '23 to May '23 | May '22 to May '23 |
| Whitehorse | 183.7 | 0.0% | -6.6% | 199.9 | -0.5% | -4.0% | 193.7 | -4.8% | -12.6% | 138.7 | 0.2% | -2.3% |
| Beaver Creek | 213.2 | 6.7% | -1.2% | 229.6 | 1.2% | 4.4% | 226.2 | -0.3% | -7.6% | | | |
| Burwash Landing | 186.0 | -3.2% | -5.1% | 193.5 | -2.8% | -5.2% | 197.5 | -5.5% | -8.6% | | | |
| Carcross | 193.9 | 1.0% | -6.7% | | | | 204.6 | -4.8% | -10.2% | | | |
| Carmacks | 193.9 | 1.0% | -2.8% | 218.9 | 0.9% | 3.3% | 199.9 | -4.8% | -7.2% | | | |
| Dawson City | 203.2 | 0.1% | -1.4% | 217.2 | -0.7% | -3.8% | 206.7 | -6.4% | -10.0% | | | |
| Destruction Bay | 183.9 | 1.1% | -10.2% | 204.2 | 1.2% | -7.5% | 189.9 | -5.9% | -19.8% | 186.9 | 0.0% | -1.6% |
| Eagle Plains | 215.0 | 0.0% | -2.3% | | | | 240.0 | 0.0% | -2.0% | 180.0 | 0.0% | 0.0% |
| Faro | 193.9 | 1.0% | -5.9% | | | | 207.9 | -5.0% | -10.7% | *** | | |
| Haines Junction | 185.4 | 3.5% | -9.0% | 202.9 | 3.6% | -6.1% | 218.9 | -2.6% | -6.3% | *** | | |
| Jake's Corner | 183.9 | 0.0% | -6.8% | 201.9 | 0.0% | -3.4% | 194.9 | -4.4% | -11.4% | *** | | |
| Mayo | 191.4 | -0.8% | -0.7% | | | | 202.4 | -4.9% | -7.7% | | | |
| Pelly Crossing | 190.9 | 0.0% | -5.0% | 215.9 | 0.0% | 2.4% | 235.9 | -4.1% | 13.5% | | | |
| Ross River | 192.6 | 1.4% | -4.1% | | | | 207.9 | -7.1% | -0.7% | | | |
| Stewart Crossing | 193.9 | 0.0% | -6.5% | 211.9 | 0.0% | -3.0% | 204.9 | -4.2% | -10.9% | | | |
| Teslin | 186.6 | 0.9% | -6.9% | 204.9 | 1.8% | -3.8% | 202.9 | -1.5% | -10.9% | 125.0 | 0.0% | 6.4% |
| Watson Lake | 181.8 | 5.2% | -5.0% | 206.9 | 3.7% | 1.0% | 198.2 | -1.4% | -10.5% | 160.0 | 0.0% | -3.0% |

Notes to readers:

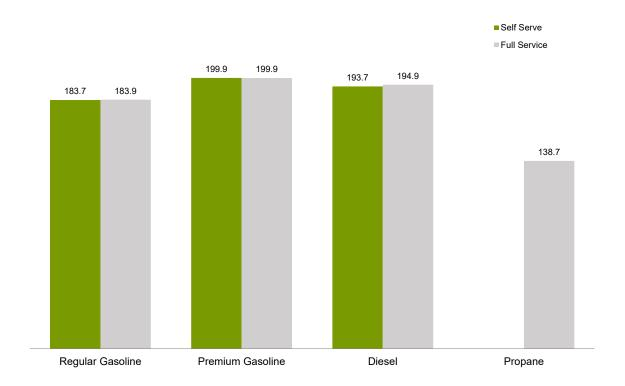
- All prices are Canadian cents per litre, including all applicable taxes.
- Communities with multiple gas stations have an average price for the reporting period.
- .. indicates this information was not available for the reporting period.
- ... indicates not applicable, or this service was not available in this community at this time.

In May 2023, average **regular self-serve** gasoline prices ranged from 181.8¢ per litre in Watson Lake to 215.0¢ per litre in Eagle Plains; a difference of 33.2¢. Comparing May 2023 to May 2022:

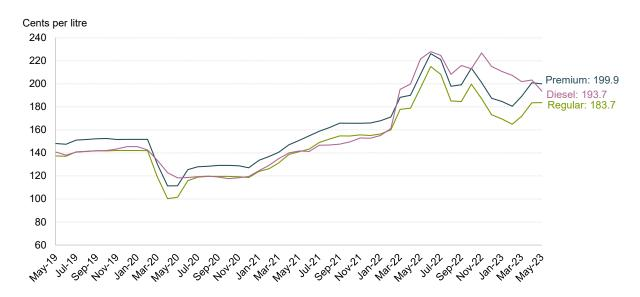
- Regular self-serve gasoline prices decreased in all Yukon communities the largest percentage decrease was in Destruction Bay(10.2%).
- **Diesel self-serve** prices decreased in all Yukon communities except Pelly Crossing the largest percentage decrease was in Destruction Bay (19.8%).
- In communities offering **full-serve propane** fuel services, prices increased in Teslin; remained the same in Eagle Plains; and decreased in Whitehorse, Destruction Bay, and Watson Lake.



Average Fuel Prices, May 2023 (cents per litre)



Average Self-Serve Bi-weekly Motor Fuel Prices, Whitehorse May 2019 - May 2023



Residential Fuel Prices, by Community

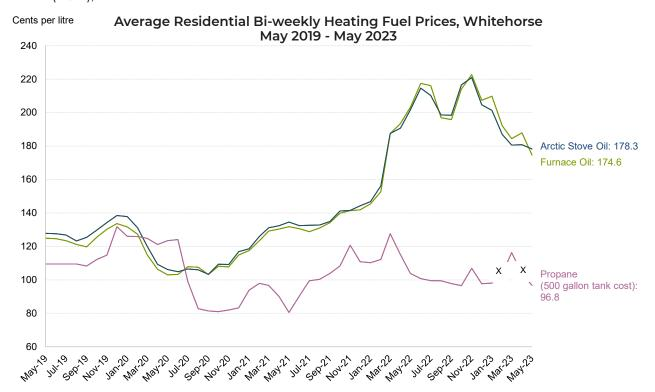
| | | Furnace Oil | | Α | rctic Stove C | Dil | Propane (500-gallon tank) | | | |
|------------------|-------|--------------------------|--------------------------|-------|--------------------------|--------------------------|---------------------------|--------------------------|--------------------------|--|
| _ | | % cha | nge | | % cha | ange | % change | | | |
| _ | Price | Apr '23 to May '23 | May '22 to May '23 | Price | Apr '23 to May '23 | May '22 to May '23 | Price | Apr '23 to May '23 | May '22 to May '23 | |
| Whitehorse | 174.6 | -7.1% | -14.1% | 178.3 | -1.4% | -11.6% | 96.8 | ••• | -6.8% | |
| Beaver Creek | 194.7 | 0.5% | -5.3% | 196.9 | 3.6% | -7.8% | | | | |
| Burwash Landing | 192.6 | 1.0% | -5.6% | 197.0 | -1.0% | -3.2% | | | | |
| Carcross | 190.8 | 0.5% | -5.4% | 189.0 | 0.8% | -8.3% | | | | |
| Carmacks | 191.6 | 0.5% | -5.4% | 190.9 | 0.7% | -10.7% | 103.5 | | -2.5% | |
| Dawson City | 189.7 | -5.2% | -10.1% | 198.2 | -2.7% | -6.8% | 103.5 | | -2.5% | |
| Destruction Bay | 192.6 | -5.7% | -5.6% | 192.4 | 1.0% | -8.3% | | | | |
| Faro | 193.7 | 0.5% | -5.3% | 192.3 | 1.0% | -8.3% | 103.5 | | -2.5% | |
| Haines Junction | 191.6 | -1.9% | -5.4% | 190.8 | 0.7% | -10.8% | 96.7 | | -3.7% | |
| Marsh Lake | 190.8 | 0.5% | -5.4% | 189.0 | 6.1% | -5.9% | | | | |
| Mayo | 186.6 | -5.2% | -7.0% | 196.4 | -0.3% | -7.3% | 103.5 | | -2.5% | |
| Pelly Crossing | 192.9 | 0.5% | -5.4% | 192.5 | 1.0% | -8.2% | | | | |
| Ross River | 183.8 | -2.0% | -12.4% | 196.7 | 0.8% | -9.1% | 100.0 | | -5.8% | |
| Stewart Crossing | 193.2 | 0.5% | -5.4% | 196.3 | -0.8% | -5.3% | | | | |
| Tagish | 190.8 | -1.0% | -5.9% | 189.0 | 0.8% | -8.5% | | | | |
| Teslin | 191.6 | 0.3% | -5.5% | 190.9 | 0.7% | -10.8% | 96.7 | | -8.9% | |
| Watson Lake | 194.7 | 0.5% | -5.4% | 196.9 | 0.8% | -8.1% | 93.4 | | -5.5% | |
| | | | | | | | | | | |

Notes to readers:

- All prices are Canadian cents per litre, including all applicable taxes.
- .. indicates this information was not available for the reporting period.
- ... indicates not applicable, or this service was not available in this community at this time.

Comparing May 2023 to May 2022:

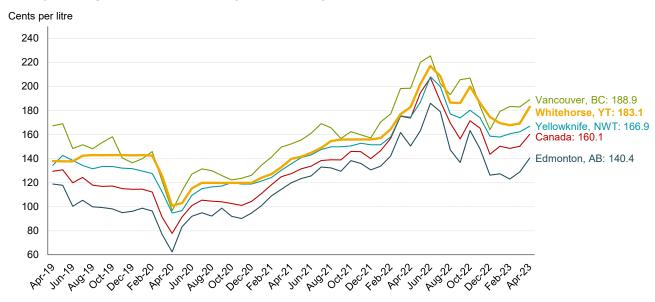
- **Furnace oil** prices decreased in all Yukon communities the largest percentage decrease was in Whitehorse (14.1%);
- **Arctic stove** oil prices decreased in all Yukon communities the largest percentage decrease was in Whitehorse (11.6%);
- **Propane** (500 gallon tank) prices decreased in all Yukon communities the largest percentage decrease was in Teslin (8.9%);



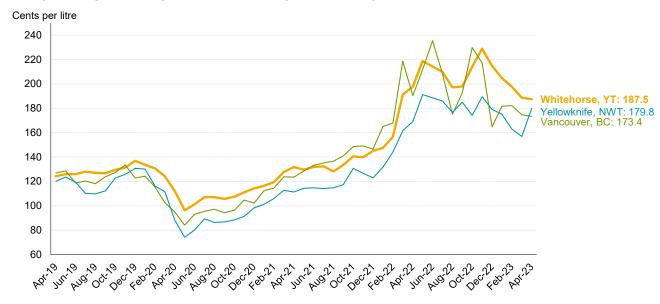
Monthly Average Retail Prices for Gasoline and Fuel Oil - by geography

The data in the following charts are sourced from Statistics Canada's data tables (Table: 18-10-0001-01).

Monthly Average Gasoline Prices, April 2019 to April 2023



Monthly Average Heating Fuel Oil Prices, April 2019 to April 2023



Source: Statistics Canada. Table 18-10-0001-01 (accessed: 2023-06-01).

Looking for detailed data?

Detailed and downloadable fuel price data is available by Yukon community on the Community Statistics website.

View detailed fuel data

Next release: June 30, 2023

