

Yukon Fuel Price Survey October 2023

Retail Motor Fuel Prices, by Community

| | Regular gasoline % change | | | Premium gasoline % change | | | Diesel | | | Propane | | |
|------------------|---------------------------|--------------------------|--------------------------|---------------------------|--------------------------|--------------------------|--------|--------------------------|--------------------------|---------|--------------------------|--------------------------|
| | | | | | | | | | | | % cha | % change |
| | Price | Sep '23 to Oct '23 | Oct '22 to Oct '23 | Price | Sep '23 to Oct '23 | Oct '22 to Oct '23 | Price | Sep '23 to Oct '23 | Oct '22 to Oct '23 | Price | Sep '23 to Oct '23 | Oct '22 to Oct '23 |
| Whitehorse | 191.8 | -0.9% | -4.0% | 208.6 | -1.1% | -2.4% | 199.6 | 0.1% | -6.3% | 140.9 | 2.6% | 1.6% |
| Beaver Creek | 230.9 | -0.2% | 0.4% | 244.9 | 2.3% | 0.0% | 243.9 | 1.6% | -3.4% | | | |
| Burwash Landing | 197.9 | 0.0% | -4.8% | 204.9 | 0.0% | -5.3% | 202.9 | 0.0% | -8.8% | | | |
| Carcross | 199.9 | 0.0% | -7.0% | | | | 209.9 | 0.0% | -8.7% | | | |
| Carmacks | 201.9 | 0.0% | -1.9% | 216.4 | -2.0% | -4.3% | 213.9 | 4.9% | -8.0% | | | |
| Dawson City | 201.8 | 0.3% | -6.3% | 218.9 | -0.3% | -10.9% | 214.4 | 2.7% | -4.9% | | | |
| Destruction Bay | 191.9 | -1.0% | -7.2% | 212.9 | -0.9% | -5.8% | 212.4 | 1.7% | -5.1% | 186.9 | 0.0% | 0.0% |
| Eagle Plains | | | | | | | | | | | | |
| Faro | 203.9 | 0.0% | -2.2% | | | | 209.9 | 0.0% | -6.7% | | | |
| Haines Junction | 204.9 | 0.0% | -1.0% | 224.2 | 0.8% | 0.1% | 211.7 | 1.0% | -11.6% | | | |
| Jake's Corner | 193.9 | 0.0% | -1.0% | 212.9 | 0.0% | 0.9% | 199.9 | 0.0% | -7.0% | | | |
| Мауо | 201.4 | 2.4% | 0.3% | | | | 207.4 | 2.4% | -3.2% | | | |
| Pelly Crossing | 199.9 | 0.0% | 0.8% | 215.9 | 0.0% | -1.8% | 219.9 | 0.0% | 1.1% | | | |
| Ross River | 201.9 | 1.0% | 0.5% | | | | 216.4 | 0.7% | -5.0% | | | |
| Stewart Crossing | 203.9 | 0.0% | -3.3% | 221.9 | 0.0% | -1.8% | 209.9 | 0.0% | -6.7% | | | |
| Teslin | 192.5 | -2.5% | -6.3% | 206.9 | 0.0% | -5.0% | 197.0 | -2.2% | -12.5% | 150.0 | 0.0% | 0.0% |
| Watson Lake | 193.9 | 0.8% | -2.1% | 216.9 | 0.0% | -1.1% | 201.6 | 1.6% | -7.6% | 160.0 | 0.0% | 0.0% |

Notes to readers:

• All prices are Canadian cents per litre, including all applicable taxes.

Communities with multiple gas stations have an average price for the

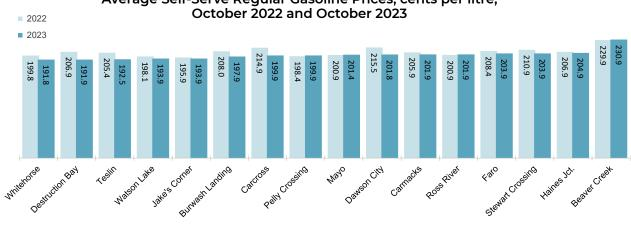
indicates this information was not available for the reporting period. indicates not applicable, or this service was not available in this

reporting period.

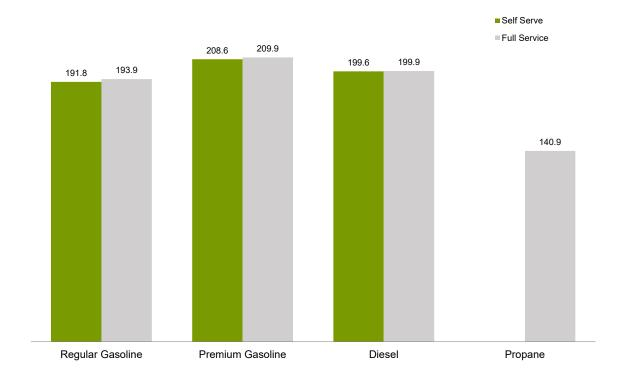
In October 2023, average regular self-serve gasoline prices ranged from 191.8¢ per litre in Whitehorse to 230.9 per litre in Beaver Creek; a difference of 39.1¢. Comparing October 2023 to October 2022:

community at this time.

- Regular self-serve gasoline prices decreased in all Yukon communities except Beaver Creek, Mayo, Pelly • Crossing, and Ross River — the largest percentage decrease was in Destruction Bay (7.2%).
- **Diesel self-serve** prices decreased in all Yukon communities except Pelly Crossing the largest percentage • decrease was in Teslin (12.5%).
- In communities offering full-serve propane fuel services, prices remained the same in Teslin, Watson Lake and Destruction Bay; and increased Whitehorse.

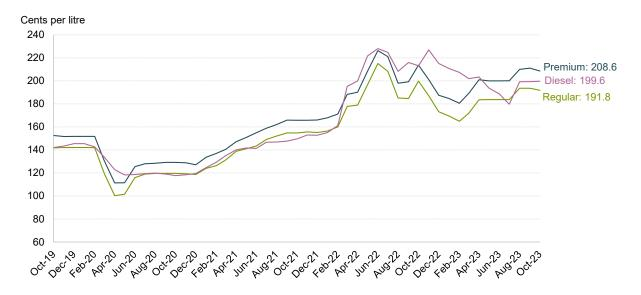


Average Self-Serve Regular Gasoline Prices, cents per litre,



Average Fuel Prices, October 2023 (cents per litre)

Average Self-Serve Bi-weekly Motor Fuel Prices, Whitehorse October 2019 - October 2023



Residential Fuel Prices, by Community

| | | Furnace Oil | | А | rctic Stove O | il | Propane (home heating) | | | |
|------------------|-------|--------------------------|--------------------------|-------|--------------------------|--------------------------|------------------------|--------------------------|--------------------------|--|
| - | | % cha | nge | | % cha | nge | % change | | | |
| - | Price | Sep '23 to Oct '23 | Oct '22 to Oct '23 | Price | Sep '23 to Oct '23 | Oct '22 to Oct '23 | Price | Sep '23 to Oct '23 | Oct '22 to Oct '23 | |
| Whitehorse | 188.4 | 2.6% | -12.0% | 189.1 | 1.6% | -12.7% | 89.0 | 1.7% | -7.8% | |
| Beaver Creek | 189.5 | 0.0% | -16.1% | 198.3 | 1.0% | -15.6% | | | | |
| Burwash Landing | 187.4 | 0.0% | -16.3% | 191.4 | 0.0% | -10.8% | | | | |
| Carcross | 185.5 | 0.0% | -16.4% | 190.8 | 1.2% | -15.9% | | | | |
| Carmacks | 186.4 | 0.0% | -16.3% | 192.8 | 1.2% | -15.8% | 94.4 | 1.6% | -7.3% | |
| Dawson City | 193.5 | 0.2% | -15.3% | 196.4 | 0.5% | -15.0% | 94.4 | 1.6% | -7.3% | |
| Destruction Bay | 187.4 | 0.0% | -16.3% | 194.3 | 1.2% | -15.8% | | | | |
| Faro | 188.5 | 0.0% | -16.2% | 194.0 | 1.6% | -14.0% | 94.4 | 1.6% | -7.3% | |
| Haines Junction | 186.4 | 0.0% | -16.3% | 192.8 | 1.2% | -15.8% | 91.7 | 4.7% | -9.9% | |
| Marsh Lake | 185.5 | 0.0% | -16.4% | 190.8 | 1.2% | -15.9% | | | | |
| Mayo | 190.4 | 0.2% | -15.2% | 195.6 | 0.1% | -15.4% | 94.4 | 1.6% | -7.3% | |
| Pelly Crossing | 187.6 | 0.0% | -16.4% | 194.4 | 1.2% | -15.8% | | | | |
| Ross River | 189.0 | 1.5% | -19.0% | 198.1 | 1.0% | -15.7% | 94.4 | 1.6% | -7.3% | |
| Stewart Crossing | 188.0 | 0.0% | -16.3% | 191.1 | 0.0% | -16.0% | | | | |
| Tagish | 185.5 | 0.0% | -16.4% | 190.8 | 1.2% | -15.9% | | | | |
| Teslin | 186.4 | 0.0% | -16.3% | 192.8 | 1.2% | -15.8% | 89.0 | 3.7% | -12.5% | |
| Watson Lake | 189.5 | 0.0% | -16.1% | 198.3 | 1.0% | -15.6% | 85.7 | 1.7% | -8.1% | |

Notes to readers:

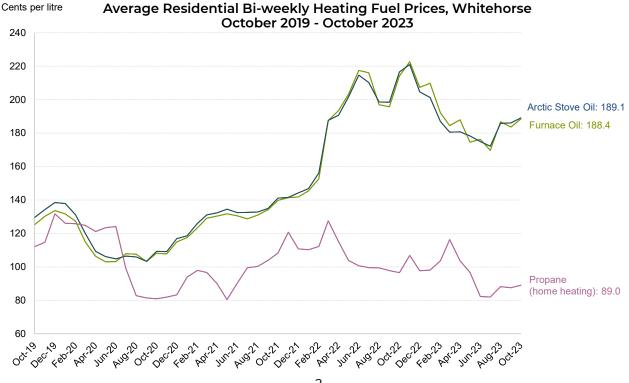
• All prices are Canadian cents per litre, including all applicable taxes.

.. indicates this information was not available for the reporting period.

... indicates not applicable, or this service was not available in this community at this time.

Comparing October 2023 to October 2022:

- Furnace oil prices decreased in all Yukon communities the largest percentage decrease was in Ross River (19.0%);
- Arctic stove oil prices decreased in all Yukon communities the largest percentage decrease was in Stewart Crossing (16.0%);
- **Propane** (home heating) prices decreased in all Yukon communities the largest percentage decrease was in Teslin (12.5%);



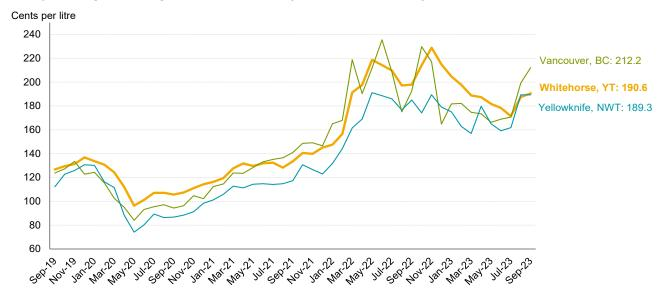
Monthly Average Retail Prices for Gasoline and Fuel Oil - by geography

The data in the following charts are sourced from Statistics Canada's data tables (Table: 18-10-0001-01).



Monthly Average Gasoline Prices, September 2019 to September 2023

Monthly Average Heating Fuel Oil Prices, September 2019 to September 2023



Source: Statistics Canada. Table 18-10-0001-01 (accessed: 2023-09-21).

Looking for detailed data?

Detailed and downloadable fuel price data is available by Yukon community on the Community Statistics website.

View detailed fuel data

Next release: December 1, 2023

Government of Yukon | Department of Finance, Yukon Bureau of Statistics PO Box 2703 (B-4), Whitehorse, Yukon Y1A 2C6 | Yukon.ca/bureau-of-statistics T 867-667-5640 | F 867-393-6203 | E ybsinfo@yukon.ca

